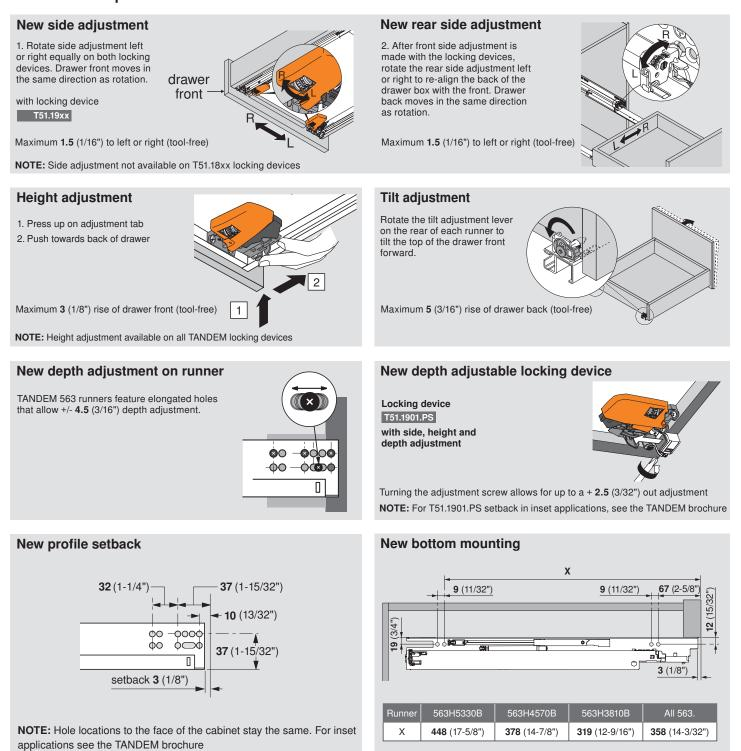
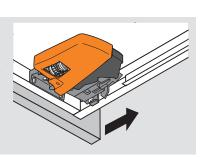
TANDEM plus BLUMOTION 563H/563.



Drawer insertion

 Place drawer on runners and close. Locking devices will automatically connect to runners.



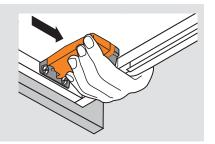
See blum.com for complete technical specifications and installation instructions.

INST-TDM563H.03.12

Subject to technical modifications without notice. © 2012 Blum, Inc. BAU0026348946 INDR 1091737 MA-578/0EN TAND 563H/.-B

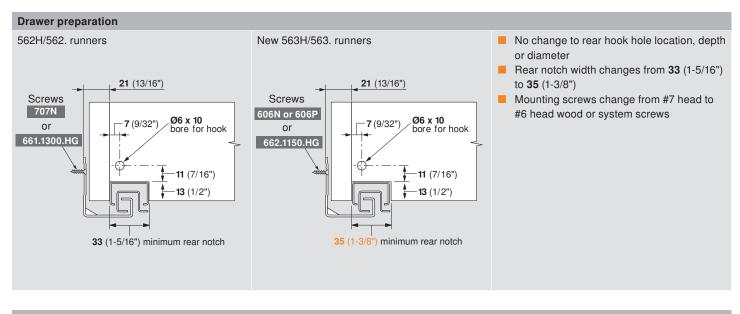
Drawer removal

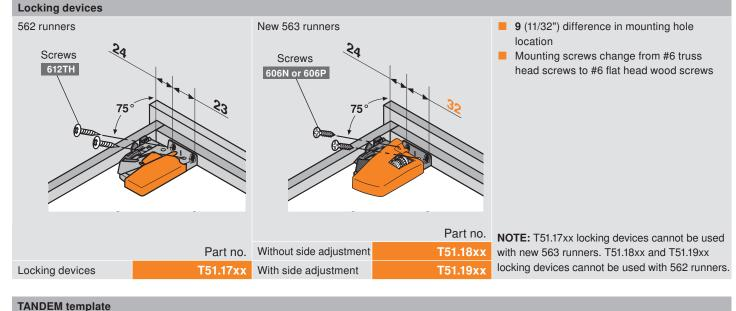
- 1. Squeeze orange handles on
- locking devices 2. Pull drawer straight out and up

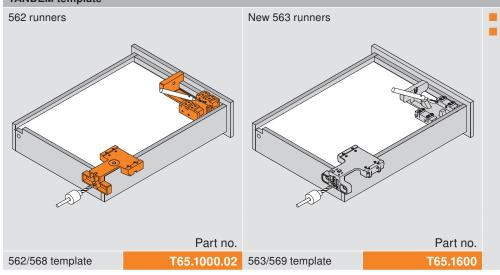




TANDEM plus BLUMOTION







 Color changes from orange to gray
Hole locations change to accommodate new locking devices



See blum.com for complete technical specifications and installation instructions.